SCRATCH & WIN DISPLAY CASE PLANOGRAM 2-Part Built-In Display Case Planogram





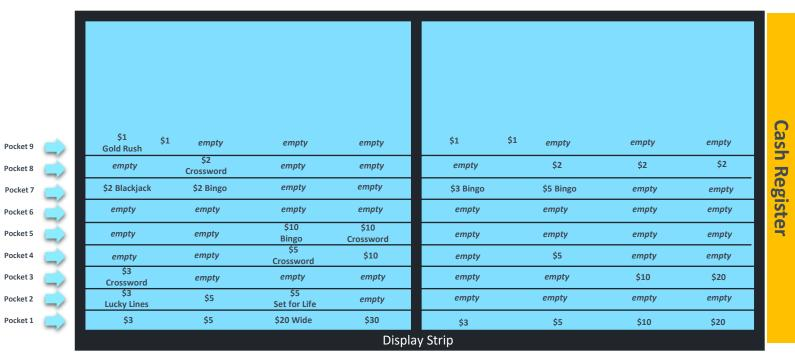
Tips for Sales Success:

- / Organize your tray as shown it's designed to give more space to high-value tickets.
- / Merchandize your high-value tickets closest to the cash register.
- / Do not put anything on top of the display case, especially covering high-value tickets.
- / Leave some pockets empty so that you can allow the ticket visuals to show when overlapped.
- / Always keep your case fully merchandised.
- / Prevent out-of-stocks call Hotline to place an emergency order between call days if needed.



SCRATCH & WIN DISPLAY CASE PLANOGRAM 2-Part Built-In Display Case Planogram





Tips for Sales Success:

- / Organize your tray as shown it's designed to give more space to high-value tickets.
- / Merchandize your high-value tickets closest to the cash register.
- / Do not put anything on top of the display case, especially covering high-value tickets.
- / Leave some pockets empty so that you can allow the ticket visuals to show when overlapped.
- / Always keep your case fully merchandised.
- / Prevent out-of-stocks call Hotline to place an emergency order between call days if needed.



SCRATCH & WIN DISPLAY CASE PLANOGRAM 2-Part Built-In Display Case Planogram





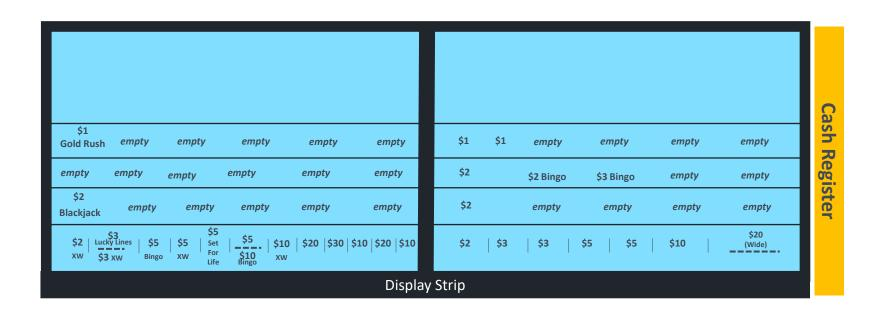
Tips for Sales Success:

- Organize your tray as shown it's designed to give more space to high-value tickets.
- Merchandize your high-value tickets closest to the cash register.
- Do not put anything on top of the display case, especially covering high-value tickets.
- Leave some pockets empty so that you can allow the ticket visuals to show when overlapped.
- Always keep your case fully merchandised.
- Prevent out-of-stocks call Hotline to place an emergency order between call days if needed.



SCRATCH & WIN DISPLAY CASE PLANOGRAM 2-Part Built-In Display Case Planogram





Tips for Sales Success:

- / Organize your tray as shown it's designed to give more space to high-value tickets.
- / Merchandize your high-value tickets closest to the cash register.
- / Do not put anything on top of the display case, especially covering high-value tickets.
- / Leave some pockets empty so that you can allow the ticket visuals to show when overlapped.
- / Always keep your case fully merchandised.
- / Prevent out-of-stocks call Hotline to place an emergency order between call days if needed.



SCRATCH & WIN DISPLAY CASE PLANOGRAM

3-Part Built-In Display Case Planogram



Tips for Sales Success:

- Organize your tray as shown it's designed to give more space to high-value tickets.
- Merchandize your high-value tickets closest to the cash register.
- Do not put anything on top of the display case, especially covering high-value tickets.
- Leave some pockets empty so that you can allow the ticket visuals to show when overlapped.
- Always keep your case fully merchandised.
- Prevent out-of-stocks call Hotline to place an emergency order between call days if needed.

REMINDER An empty case means lost sales

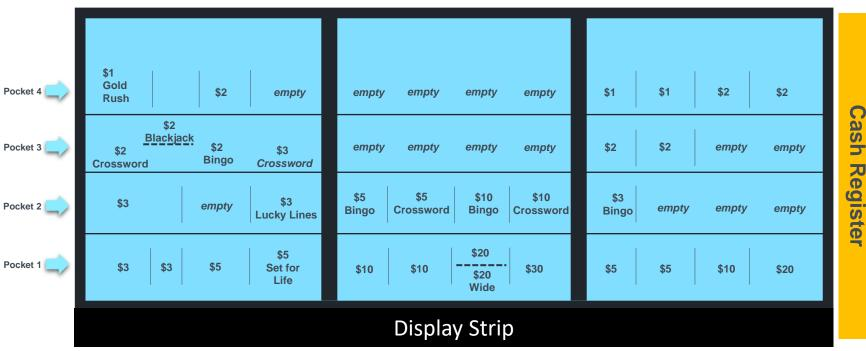
as

刀

Register

SCRATCH & WIN DISPLAY CASE PLANOGRAM 3-Part Built-In Display Case Planogram





Tips for Sales Success:

- Organize your tray as shown it's designed to give more space to high-value tickets.
- Merchandize your high-value tickets closest to the cash register.
- Do not put anything on top of the display case, especially covering high-value tickets.
- Leave some pockets empty so that you can allow the ticket visuals to show when overlapped.
- Always keep your case fully merchandised.
- Prevent out-of-stocks call Hotline to place an emergency order between call days if needed.

